

# POCKET STATS 2014



## 2014 POCKET STATS



#### **About ECU**

Edith Cowan University (ECU) provides the ideal learning environment for people who want to reach their potential.

Located in Western Australia, our industry-relevant teaching and research, supportive study environment and award-winning facilities enable ECU students to succeed in their chosen field of endeavor.

Established in 1991, ECU took the opportunity to reshape the way higher education is delivered in a distinctive and inspiring university environment.

ECU courses are developed in consultation with industry, and many teaching staff have extensive industry experience and networks. It's why ECU students can expect placement opportunities, fieldwork, practicums and networking events as part of their studies.

This approach has been rewarded with five star ratings for teaching quality, graduate satisfaction and generic skills six years in a row in the Good Universities Guide.

ECU's world-class research strives to make a difference to the community in Western Australia and beyond. ECU focuses on working with our communities, business and government organisations to solve real-world problems.

The University was named after Edith Dirksey Cowan, the first woman to be elected to an Australian Parliament. Her life was dedicated to the belief that education was the key to growth, change and improvement in society.

Her example informs ECU's values as we pride ourselves in developing capable graduates who lead engaged and productive lives in the communities in which they live and work.

## At a glance

ECU has nearly 23,000 undergraduate and postgraduate students. We also annually welcome some 3,300 international students originating from more than 100 countries.

We have four faculties that collectively deliver more than 300 diverse courses – Health, Engineering and Science; Education and Arts; Business and Law; and Regional Professional Studies.

Our courses are offered on our three campuses – Joondalup and Mount Lawley in metropolitan Perth and the South West Campus at Bunbury, 200km south of the capital city. ECU also offers a comprehensive suite of online study options.

Student Enrolments 2014	22,984
Student Load 2014 (EFTSL)	17,663
Course Completions 2013	6,091
Total Staff 2014 FTE	1,772
Research Income 2014 (\$'000)	16,514
Revenue 2013 (\$'000)	389,597
Expenditure 2013 (\$'000)	356,774
Operating Result 2013 (\$'000)	32,823
Capital Expenditure 2013 (Net) (\$'000)	38,600
Total Assets 2013 (\$'000)	1,099,907
Net Assets 2013 (\$'000)	874,460
Total University Land 2014 (ha)	109.8

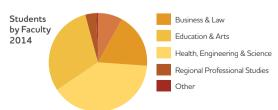
ECU incorporates the world-renowned Western Australian Academy of Performing Arts, the oldest and most popular School of Education in Western Australia, the largest Nursing program in the State and Kurongkurl Katitjin, ECU's Centre for Australian Indigenous Education and Research.

## Student Enrolments<sup>1</sup>

By Gender           Female         14,105         14,321           Male         8,879         8,984           By Mode of Attendance         17,280         17,652           Full-time         17,280         17,652           Part-time         5,704         5,653           By Campus         3,000         11,846         11,854           Mount Lawley         6,510         6,599           South West (Bunbury)         996         1,037           Study Centres – International         600         942           Online         3,032         2,873           By Faculty         4,526         4,482           Education & Arts         7,529         7,524           Health, Engineering & Science         9,888         10,176           Regional Professional Studies         946         1,037           Other         95         86           By Course Level         100         458         471           Doctoral Degree (Research)         458         471         10         158         164           Masters Degree (Research)         158         164         488         11,106         1,189         1,106         1,189         149 <th></th> <th>2014</th> <th>2013</th>		2014	2013
Male         8,879         8,984           By Mode of Attendance           Full-time         17,280         17,652           part-time         5,704         5,653           By Campus         11,846         11,854           Mount Lawley         6,510         6,599           South West (Bunbury)         996         1,037           Study Centres – International         600         942           Online         3,032         2,873           By Faculty         8         1,037           Business & Law         4,526         4,482           Education & Arts         7,529         7,524           Health, Engineering & Science         9,888         10,176           Regional Professional Studies         946         1,037           Other         95         86           By Course Level         20         458         471           Doctoral Degree (Research)         458         471           Doctoral Degree (Research)         5         9           Masters Degree (Research)         158         164           Masters Degree (Research)         158         164           Masters Degree (Research)         1,106         1,189 <th>By Gender</th> <th></th> <th></th>	By Gender		
By Mode of Attendance           Full-time         17,280         17,652           Part-time         5,704         5,653           By Campus         Joondalup         11,846         11,854           Mount Lawley         6,510         6,599           South West (Bunbury)         996         1,037           Study Centres – International         600         942           Online         3,032         2,873           By Faculty         8         4,526         4,482           Education & Arts         7,529         7,524         7,524           Health, Engineering & Science         9,888         10,176         10,37           Other         95         86         89         60,510         6,599           By Course Level         9,888         10,176         10,37         6,510         6,599         6,510         6,599         6,510         6,599         6,659         6,510         6,599         6,510         6,599         6,659         6,510         6,599         6,599         6,510         6,599         6,590         6,510         6,599         6,510         6,599         6,510         6,510         6,510         6,510         6,510         6,510			
Full-time         17,280         17,652           Part-time         5,704         5,653           By Campus         Jondalup         11,846         11,854           Mount Lawley         6,510         6,599           South West (Bunbury)         996         1,037           Study Centres – International         600         942           Online         3,032         2,873           By Faculty         Usiness & Law         4,526         4,482           Education & Arts         7,529         7,524           Health, Engineering & Science         9,888         10,176           Regional Professional Studies         946         1,037           Other         95         86           By Course Level         Voctoral Degree (Research)         458         471           Doctoral Degree (Research)         458         471         47           Doctoral Degree (Research)         158         164           Masters Degree (Research)         158         164           Masters Degree (Research)         158         164           Masters Degree (Coursework)         2,318         2,303           Graduate Diploma         1,106         1,189           Graduate Ce	· iaic	8,879	8,984
Part-time         5,704         5,653           By Campus           Joondalup         11,846         11,854           Mount Lawley         6,510         6,599           South West (Bunbury)         996         1,037           Study Centres – International         600         942           Online         3,032         2,873           By Faculty         2         8           Business & Law         4,526         4,482           Education & Arts         7,529         7,524           Health, Engineering & Science         9,888         10,176           Regional Professional Studies         946         1,037           Other         95         86           By Course Level         36         471           Doctoral Degree (Research)         5         9           Masters Degree (Research)         158         164           Masters Degree (Research)         158         164           Masters Degree (Coursework)         2,318         2,303           Graduate Diploma         1,106         1,189           Graduate Certificate         859         695           Bachelor Honours Degree         139         149			
By Campus			,
Joondalup  Mount Lawley South West (Bunbury) Study Centres – International Online 3,032 2,873  By Faculty Business & Law Education & Arts Health, Engineering & Science Regional Professional Studies Other By Course Level Doctoral Degree (Research) Doctoral Degree (Research) Masters Degree (Research) Masters Degree (Research) Masters Degree (Research) Masters Degree (Coursework) Graduate Diploma Graduate Certificate Bachelor Honours Degree Bachelor Degree Bachelor Degree Biploma/Advanced Diploma (HE) VET / Other Award Enabling Course Cross-Institutional / Non Award Endoug 996 1,037 1,037 1,037 1,037 1,037 1,048 1,049 1		5,704	5,653
Mount Lawley         6,510         6,599           South West (Bunbury)         996         1,037           Study Centres – International         600         942           Online         3,032         2,873           By Faculty           Business & Law         4,526         4,482           Education & Arts         7,529         7,524           Health, Engineering & Science         9,888         10,176           Regional Professional Studies         946         1,037           Other         95         86           By Course Level         395         86           By Course Level         458         471           Doctoral Degree (Research)         458         471           Doctoral Degree (Research)         5         9           Masters Degree (Research)         158         164           Masters Degree (Research)         158         164           Masters Degree (Coursework)         2,318         2,303           Graduate Diploma         1,106         1,189           Graduate Certificate         859         695           Bachelor Honours Degree         139         149           Bachelor Degree         16,553         16			
South West (Bunbury)         996         1,037           Study Centres – International         600         942           Online         3,032         2,873           By Faculty         2           Business & Law         4,526         4,482           Education & Arts         7,529         7,524           Health, Engineering & Science         9,888         10,176           Regional Professional Studies         946         1,037           Other         95         86           By Course Level         35         471           Doctoral Degree (Research)         5         9           Masters Degree (Research)         158         164           Masters Degree (Research)         158         164           Masters Degree (Coursework)         2,318         2,303           Graduate Diploma         1,106         1,189           Graduate Diploma         1,106         1,189           Graduate Certificate         859         695           Bachelor Honours Degree         139         149           Bachelor Degree         16,553         16,871           Associate Degree         39         58           Diploma/Advanced Diploma (HE)         18			
Study Centres – International         600         942           Online         3,032         2,873           By Faculty         4,526         4,482           Business & Law         4,526         4,482           Education & Arts         7,529         7,524           Health, Engineering & Science         9,888         10,176           Regional Professional Studies         946         1,037           Other         95         86           By Course Level         5         471           Doctoral Degree (Research)         5         9           Masters Degree (Professional)         5         9           Masters Degree (Research)         158         164           Masters Degree (Coursework)         2,318         2,303           Graduate Diploma         1,106         1,189           Graduate Certificate         859         695           Bachelor Honours Degree         139         149           Bachelor Degree         16,553         16,871           Associate Degree         39         58           Diploma/Advanced Diploma (HE)         18         22           VET / Other Award         440         488           Enabling Course		.,	. ,
Online         3,032         2,873           By Faculty           Business & Law         4,526         4,482           Education & Arts         7,529         7,524           Health, Engineering & Science         9,888         10,176           Regional Professional Studies         946         1,037           Other         95         86           By Course Level         0         458         471           Doctoral Degree (Research)         458         471           Doctoral Degree (Research)         158         164           Masters Degree (Research)         158         164           Masters Degree (Coursework)         2,318         2,303           Graduate Diploma         1,106         1,189           Graduate Certificate         859         695           Bachelor Honours Degree         139         149           Bachelor Degree         16,553         16,871           Associate Degree         39         58           Diploma/Advanced Diploma (HE)         18         22           VET / Other Award         440         488           Enabling Course         791         798           Cross-Institutional / Non Award <td< td=""><td></td><td></td><td></td></td<>			
By Faculty           Business & Law         4,526         4,482           Education & Arts         7,529         7,524           Health, Engineering & Science         9,888         10,176           Regional Professional Studies         946         1,037           Other         95         86           By Course Level         V         V           Doctoral Degree (Research)         458         471           Doctoral Degree (Professional)         5         9           Masters Degree (Research)         158         164           Masters Degree (Coursework)         2,318         2,303           Graduate Diploma         1,106         1,189           Graduate Certificate         859         695           Bachelor Honours Degree         139         149           Bachelor Degree         16,553         16,871           Associate Degree         39         58           Diploma/Advanced Diploma (HE)         18         22           VET / Other Award         440         488           Enabling Course         791         798           Cross-Institutional / Non Award         100         88			
Business & Law         4,526         4,482           Education & Arts         7,529         7,524           Health, Engineering & Science         9,888         10,176           Regional Professional Studies         946         1,037           Other         95         86           By Course Level		3,032	2,873
Education & Arts         7,529         7,524           Health, Engineering & Science         9,888         10,176           Regional Professional Studies         946         1,037           Other         95         86           By Course Level         87         471           Doctoral Degree (Research)         5         9           Masters Degree (Professional)         5         9           Masters Degree (Research)         158         164           Masters Degree (Research)         2,318         2,303           Graduate Diploma         1,106         1,189           Graduate Certificate         859         695           Bachelor Honours Degree         139         149           Bachelor Degree         16,553         16,871           Associate Degree         39         58           Diploma/Advanced Diploma (HE)         18         22           VET / Other Award         440         488           Enabling Course         791         798           Cross-Institutional / Non Award         100         88		4.506	4.402
Health, Engineering & Science         9,888         10,176           Regional Professional Studies         946         1,037           Other         95         86           By Course Level         By Course Level           Doctoral Degree (Research)         458         471           Doctoral Degree (Professional)         5         9           Masters Degree (Research)         158         164           Masters Degree (Coursework)         2,318         2,303           Graduate Diploma         1,106         1,189           Graduate Certificate         859         695           Bachelor Honours Degree         139         149           Bachelor Degree         16,553         16,871           Associate Degree         39         58           Diploma/Advanced Diploma (HE)         18         22           VET / Other Award         440         488           Enabling Course         791         798           Cross-Institutional / Non Award         100         88			, -
Regional Professional Studies         946         1,037           Other         95         86           By Course Level         Doctoral Degree (Research)         458         471           Doctoral Degree (Professional)         5         9           Masters Degree (Research)         158         164           Masters Degree (Coursework)         2,318         2,303           Graduate Diploma         1,106         1,189           Graduate Certificate         859         695           Bachelor Honours Degree         139         149           Bachelor Degree         16,553         16,871           Associate Degree         39         58           Diploma/Advanced Diploma (HE)         18         22           VET / Other Award         440         488           Enabling Course         791         798           Cross-Institutional / Non Award         100         88			, -
Other         95         86           By Course Level           Doctoral Degree (Research)         458         471           Doctoral Degree (Professional)         5         9           Masters Degree (Research)         158         164           Masters Degree (Coursework)         2,318         2,303           Graduate Diploma         1,106         1,189           Graduate Certificate         859         695           Bachelor Honours Degree         139         149           Bachelor Degree         16,553         16,871           Associate Degree         39         58           Diploma/Advanced Diploma (HE)         18         22           VET / Other Award         440         488           Enabling Course         791         798           Cross-Institutional / Non Award         100         88			
By Course Level           Doctoral Degree (Research)         458         471           Doctoral Degree (Professional)         5         9           Masters Degree (Research)         158         164           Masters Degree (Coursework)         2,318         2,303           Graduate Diploma         1,106         1,189           Graduate Certificate         859         695           Bachelor Honours Degree         139         149           Bachelor Degree         16,553         16,871           Associate Degree         39         58           Diploma/Advanced Diploma (HE)         18         22           VET / Other Award         440         488           Enabling Course         791         798           Cross-Institutional / Non Award         100         88			
Doctoral Degree (Research)         458         471           Doctoral Degree (Professional)         5         9           Masters Degree (Research)         158         164           Masters Degree (Coursework)         2,318         2,303           Graduate Diploma         1,106         1,189           Graduate Certificate         859         695           Bachelor Honours Degree         139         149           Bachelor Degree         16,553         16,871           Associate Degree         39         58           Diploma/Advanced Diploma (HE)         18         22           VET / Other Award         440         488           Enabling Course         791         798           Cross-Institutional / Non Award         100         88		90	00
Doctoral Degree (Professional)   5   9	-	458	471
Masters Degree (Research)         158         164           Masters Degree (Coursework)         2,318         2,303           Graduate Diploma         1,106         1,189           Graduate Certificate         859         695           Bachelor Honours Degree         139         149           Bachelor Degree         16,553         16,871           Associate Degree         39         58           Diploma/Advanced Diploma (HE)         18         22           VET / Other Award         440         488           Enabling Course         791         798           Cross-Institutional / Non Award         100         88			
Masters Degree (Coursework)         2,318         2,303           Graduate Diploma         1,106         1,189           Graduate Certificate         859         695           Bachelor Honours Degree         139         149           Bachelor Degree         16,553         16,871           Associate Degree         39         58           Diploma/Advanced Diploma (HE)         18         22           VET / Other Award         440         488           Enabling Course         791         798           Cross-Institutional / Non Award         100         88		-	-
Graduate Diploma         1,106         1,189           Graduate Certificate         859         695           Bachelor Honours Degree         139         149           Bachelor Degree         16,553         16,871           Associate Degree         39         58           Diploma/Advanced Diploma (HE)         18         22           VET / Other Award         440         488           Enabling Course         791         798           Cross-Institutional / Non Award         100         88			
Graduate Certificate         859         695           Bachelor Honours Degree         139         149           Bachelor Degree         16,553         16,871           Associate Degree         39         58           Diploma/Advanced Diploma (HE)         18         22           VET / Other Award         440         488           Enabling Course         791         798           Cross-Institutional / Non Award         100         88		,	,
Bachelor Honours Degree         139         149           Bachelor Degree         16,553         16,871           Associate Degree         39         58           Diploma/Advanced Diploma (HE)         18         22           VET / Other Award         440         488           Enabling Course         791         798           Cross-Institutional / Non Award         100         88		,	,
Bachelor Degree         16,553         16,871           Associate Degree         39         58           Diploma/Advanced Diploma (HE)         18         22           VET / Other Award         440         488           Enabling Course         791         798           Cross-Institutional / Non Award         100         88			
Associate Degree         39         58           Diploma/Advanced Diploma (HE)         18         22           VET / Other Award         440         488           Enabling Course         791         798           Cross-Institutional / Non Award         100         88	3		16.871
Diploma/Advanced Diploma (HE)         18         22           VET / Other Award         440         488           Enabling Course         791         798           Cross-Institutional / Non Award         100         88	3		58
VET/Other Award         440         488           Enabling Course         791         798           Cross-Institutional/Non Award         100         88			22
Enabling Course 791 798 Cross-Institutional / Non Award 100 88			
Cross-Institutional / Non Award 100 88			
Total Student Enrolments 22,984 23,305			
	Total Student Enrolments	22,984	23,305

#### Notes:

1. Enrolments as at 31 March.



## Student Load (EFTSL)<sup>2+3</sup>

	2014	2013
By Mode of Study		
On-campus	14,098	14,387
Online	3,565	3,429
By Campus		
Joondalup	8,078	7,963
Mount Lawley	4,976	5,148
South West (Bunbury)	742	750
Study Centres – International	431	604
Online	3,436	3,351
By Faculty		
Business & Law	3,100	3,211
Education & Arts	6,096	6,099
Health, Engineering & Science	7,740	7,849
Regional Professional Studies	727	657
By Course Level	222	214
Doctoral Degree (Research)	323	314
Doctoral Degree (Professional)	3	4
Masters Degree (Research)	86	95
Masters Degree (Coursework)	1,641	1,443
Graduate Diploma	765	813
Graduate Certificate	362	283
Bachelor Honours Degree	109	127
Bachelor Degree	13,202	13,620
Associate Degree	22	30
Diploma/Advanced Diploma (HE)	6	11
VET/Other Award	400	445
Enabling Course	705	591
Cross-Institutional / Non Award	39	40
Total Student Load (EFTSL)⁴	17,663	17,816

#### Note

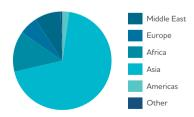
- Equivalent Full-time Student Load (EFTSL): one EFTSL represents the workload of a student undertaking a full-time program of 120 credit points.
- 3. EFTSL is based on actual load up to 31 August and estimates thereafter.
- 4. Due to rounding, total student load may not agree when summated.



#### International Students

	2014	2013
Enrolments by Gender		
Female	1,375	1,632
Male	1,948	1,999
Enrolments by Campus		
Joondalup	1,678	1,613
Mount Lawley	960	990
South West (Bunbury)	19	20
Study Centres - International	599	941
Online	67	67
Enrolments by Faculty		
Business & Law	1,385	1,538
Education & Arts	309	483
Health, Engineering & Science	1,606	1,566
Regional Professional Studies	23	20
Enrolments by Home Country Region		
Americas	83	105
Asia	2,292	2,524
Africa	448	545
Europe	204	230
Middle East	283	217
Other	13	10
Total International Enrolments	3,323	3,631
Total International Load (EFTSL)	2,853	2,948

#### International Students by Region 2014



#### Student Outcomes

Course Completions	2013	2012
By Course Level		
Doctoral Degree (Research)	85	61
Doctoral Degree (Professional)	8	4
Masters Degree (Research)	22	28
Masters Degree (Coursework)	837	989
Graduate Diploma	701	691
Graduate Certificate	406	511
Bachelor Honours Degree	122	88
Bachelor Degree	3,617	3,660
Associate Degree	19	14
Diploma/Advanced Diploma (HE)	15	0
VET	259	213
Total	6,091	6,259

	Year Surveyed			
Australian Graduate Survey	20	13	20	12
CEQ (% Agreement)	ECU	Nat.	ECU	Nat.
Overall Satisfaction	87	83	85	83
Generic Skills Scale	82	79	80	78
Good Teaching Scale	73	67	74	66
GDS (% Respondents)				
Further study	23	27	24	27
Full-time employment	67	71	71	76

#### Explanation Notes for Australian Graduate Survey:

- The Course Experience Questionnaire (CEQ) and Graduate Destination Survey (GDS) are components of the national Australian Graduate Survey of all university graduates, conducted by Graduate Careers Australia (GCA).
- Graduates are surveyed 4 months after course completion, mainly around April for end-of-year completers.
- ECU has exceeded the GCA minimum Response Rate of 50%.
- The CEQ measures relate to bachelor-level graduates, both domestic and onshore international.
- $\bullet \mbox{ The GDS Full-time employment and Further Full-time study measures relate to bachelor-level domestic graduates only. } \\$
- $\bullet$  The CEQ measure is percent Agreement. This is the percentage of responses which score 4 or 5 on a 5-point Agreement scale.
- Full Time Employment is the percentage of domestic Bachelor course graduates in full-time employment as a proportion of all domestic Bachelor graduates in or seeking full-time work.
- Nat.: Australian National average.
- Further details on the survey and methodology can be viewed at the GCA website www.graduatecareers.com.au/.

## Staff (FTE)5+6

	2014	2013
Academic Staff by Organisational Area		
Business & Law	116	136
Education & Arts	263	258
Health, Engineering & Science	317	324
Regional Professional Studies	36	34
Service Centre	20	23
Total	750	776
General Staff by Organisational Area		
Business & Law	39	42
Education & Arts	114	119
Health, Engineering & Science	151	158
Regional Professional Studies	11	14
Service Centre	707	747
Total	1,021	1,080
Academic Staff by Function		
Teaching and Research	433	473
Research only	55	61
Teaching only	237	212
Other	26	30
Academic Staff by Level		
Professor	54	53
Associate Professor	56	61
Senior Lecturer	157	169
Lecturer	484	493
Staff by Gender		
Female	1,084	1,127
Male	688	729
Total Staff <sup>7</sup>	1,772	1,856

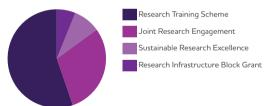
#### Notes:

- Academic staff include ongoing, fixed term and Sessional staff. General staff include ongoing and fixed term staff. Figures are as at last pay period of March and are actual worked FTE.
- Full-time Equivalent (FTE): a measure of staff resources expressed in terms of the number of full-time staff who would be required in a full year to perform equivalent duties.
- 7. Due to rounding staff (FTE) may not agree when summated.

## Research

2013   2013   2013   2014   2015
Books         9           Book Chapters         36         3           Journal Articles         343         31           Refereed Conference Proceedings         128         15           Weighted Publications per 10 FTE         11         1           Research Income (\$'000)           Australian Competitive Grants         3,372         2,99
Book Chapters 36 3 Journal Articles 343 31 Refereed Conference Proceedings 128 15 Weighted Publications per 10 FTE 11 1 Research Income (\$'000) Australian Competitive Grants 3,372 2,99
Journal Articles 343 31 Refereed Conference Proceedings 128 15 Weighted Publications per 10 FTE 11 1 Research Income (\$'000) Australian Competitive Grants 3,372 2,99
Refereed Conference Proceedings 128 15 Weighted Publications per 10 FTE 11 1 Research Income (\$'000) Australian Competitive Grants 3,372 2,99
Weighted Publications per 10 FTE 11 1  Research Income (\$'000)  Australian Competitive Grants 3,372 2,99
Research Income (\$'000) Australian Competitive Grants 3,372 2,99
Australian Competitive Grants 3,372 2,99
·
Canadativa Dagaanah Cantinga Inggana 1055 110
Cooperative Research Centres Income 1,955 1,19
Industry & Other Income 5,369 4,92
Other Public Sector Income 5,818 6,32
Total 16,514 15,42
Income per 10 FTE 323 31
Research Block Funding Allocation (\$'000)
Research Training Scheme 4,583 4,48
Research Infrastructure Block Grant 441 50
Joint Research Engagement 2,579 2,41
Sustainable Research Excellence 709 71
Total 8,312 8,11

## Research Block Funding Allocation





## Financial (\$'000)

Financials	2013	2012	
Revenue	(\$'000)		
Commonwealth Government	162,731	167,994	
WA Government	13,580	11,796	
Student Tuition Fees (HECS & FEE-HELP)	99,500	88,880	
Other Fees and Charges	66,768	70,308	
Investment Income	11,657	8,732	
Royalties, Trademarks and Licences	4,588	7,018	
Consultancy and Contract Research	5,528	6,251	
Other	25,245	17,695	
Total Revenue	389,597	378,674	
Expenditure			
Academic Staff Salaries	101,021	101,867	
General Staff Salaries	115,944	112,676	
Depreciation Expenses	23,600	22,267	
Other Expenses	116,209	116,260	
Total Expenditure	356,774	353,070	
Net Operating Result	32,823	25,604	
Assets			
Total Current	202,887	186,215	
Total Non-Current	897,020	915,614	
Total Assets	1,099,907	1,101,829	
Liabilities			
Total Current	75,458	80,854	
Total Non-Current	149,989	156,942	
Total Liabilities	225,447	237,796	
Net Assets	874,460	864,033	

## ECU's Purpose, Vision & Values

#### Purpose

To further develop valued citizens for the benefit of Western Australia and beyond, through teaching and research inspired by engagement and partnerships.

#### Vision

For our students, staff and graduates to be highly regarded internationally as ethical and engaged contributors to more inclusive, sustainable and prosperous communities.

#### **Values**

#### We value:

**Integrity** – behaving ethically and pursuing rigorous intellectual positions.

Respect – valuing individual differences and diversity.

 $\label{eq:Rational inquiry-motivated} \textbf{Rational inquiry} - \textbf{motivated by evidence and reasoning}.$ 

 $\label{personal excellence-striving} \textbf{Personal excellence} - \textbf{striving to realise potential}.$ 

#### **Strategic Priorities**

- To create positive outcomes in our communities through mutually beneficial engagement.
- To deliver accessible world-class education and an enriching student experience.
- To enhance the personal and professional outcomes of graduates.
- To strengthen research capability, capacity, translation and impact.
- To enhance organisational resilience, sustainability and reputation.







## **Contact ECU**

Within Australia: 134 ECU (134 328) Overseas: +61 8 6304 0000

+61 8 6304 0000

Web: www.ecu.edu.au



## Become a fan at

facebook.com/ecujourney



#### Follow us at

twitter.com/edithcowanur

#### Watch us at

youtube.com/edithcowanuniversity